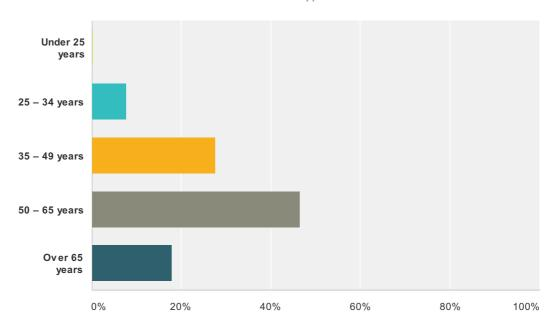
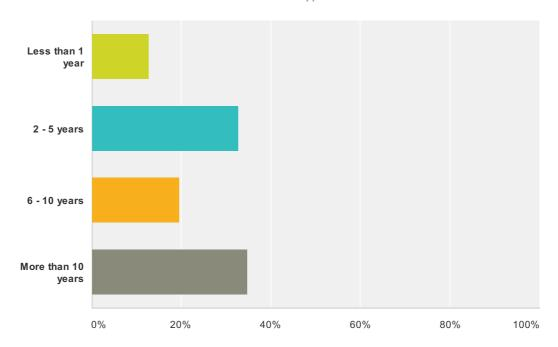
Q1 Name (optional). You can leave this field blank if you want to complete the survey anonymously, however it will help us enormously if you add your name - so that we know which members have completed the survey.

Q2 Which of these age groups are you in?



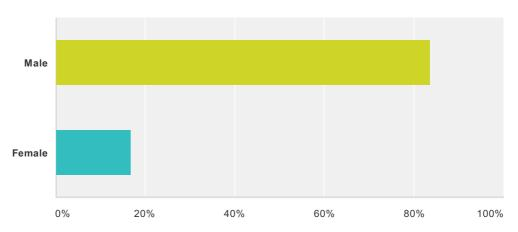
Answer Choices	Responses	
Under 25 years	0.23%	1
25 – 34 years	7.74%	34
35 – 49 years	27.56%	121
50 – 65 years	46.47%	204
Over 65 years	18.00%	79
Total		439

Q3 How long have you been a member of the Eagle Ski Club?



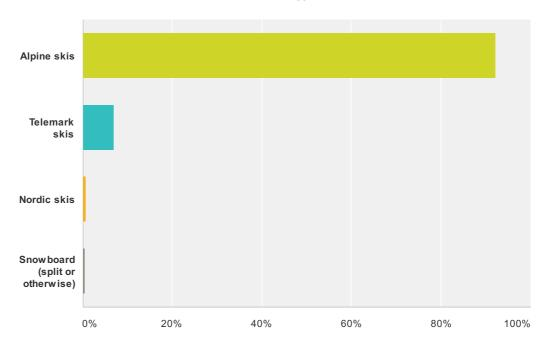
Answer Choices	Responses	
Less than 1 year	12.76%	56
2 - 5 years	32.80%	144
6 - 10 years	19.59%	86
More than 10 years	34.85%	153
Total		439

Q4 Are you male or female?



Answer Choices	Responses	
Male	83.37%	366
Female	16.63%	73
Total		439

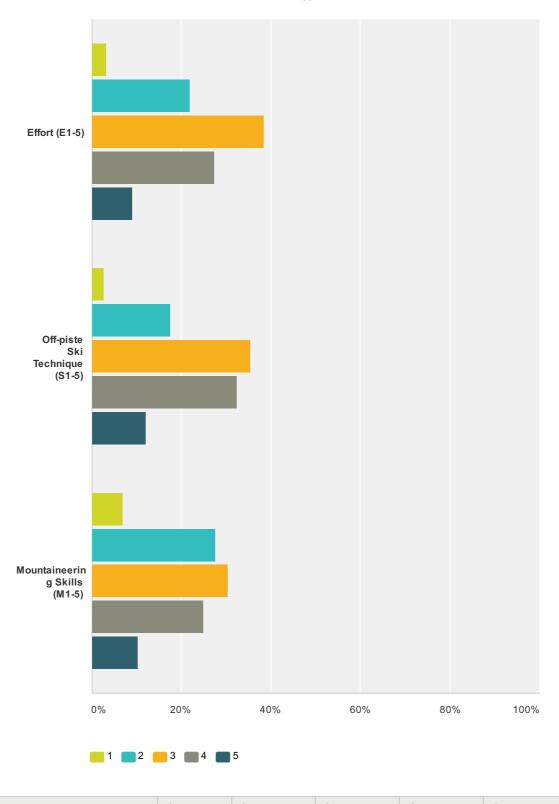
Q5 Which is your preferred type of ski equipment?



Answer Choices	Responses	
Alpine skis	92.03%	404
Telemark skis	6.83%	30
Nordic skis	0.68%	3
Snowboard (split or otherwise)	0.46%	2
Total		439

Q6 Trips on the Eagle Ski Club Touring Programme are graded according to Effort, Ski Technique and Mountaineering Skills required e.g. E2 S2 M2. The definitions of these grades are on the club website here. What do you consider your level to be in each of these three elements? Please click on the relevant button in each row.

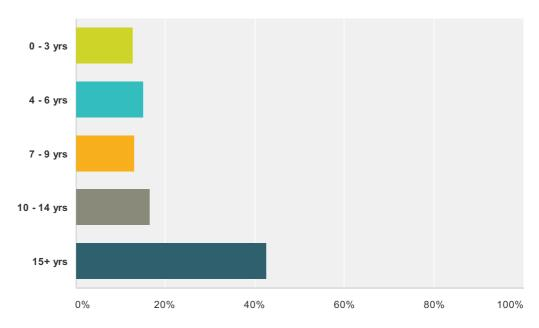
Answered: 418 Skipped: 21



			•			
Effort (E1-5)	3.35%	22.01%	38.28%	27.27%	9.09%	
	14	92	160	114	38	418
Off-piste Ski Technique (S1-5)	2.63%	17.46%	35.41%	32.30%	12.20%	
. , ,	11	73	148	135	51	418
Mountaineering Skills (M1-5)	6.94%	27.51%	30.38%	24.88%	10.29%	
	29	115	127	104	43	418

Q7 How long have you been ski touring/mountaineering (approx number of years)

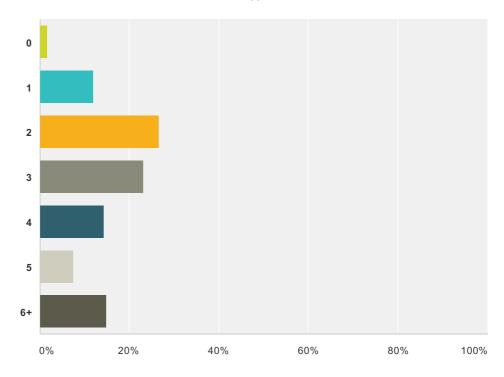
Answered: 418 Skipped: 21



Answer Choices	Responses	
0 - 3 yrs	12.68%	53
4 - 6 yrs	15.07%	63
7 - 9 yrs	13.16%	55
10 - 14 yrs	16.51%	69
15+ yrs	42.58%	178
Total		418

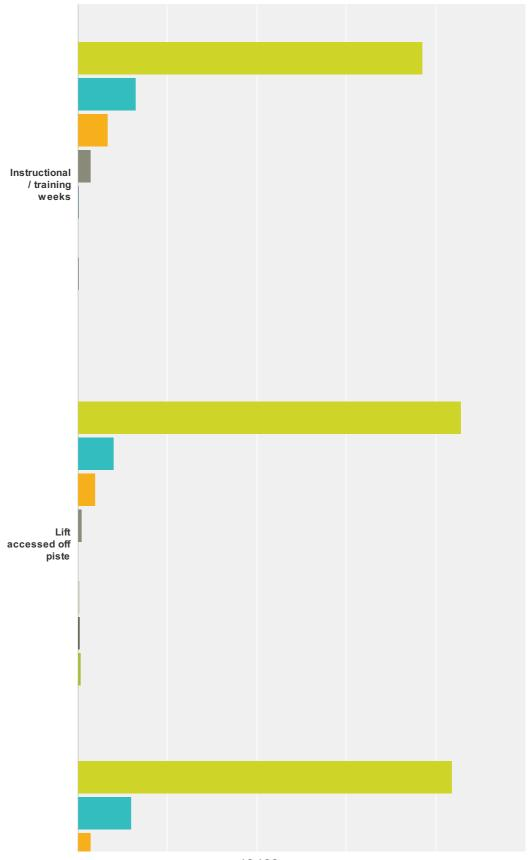
Q8 Thinking about the last 3 ski seasons, on average how many weeks have you skied EACH SEASON? (Include piste skiing, off-piste skiing and ski touring. Count weekends as half a week)

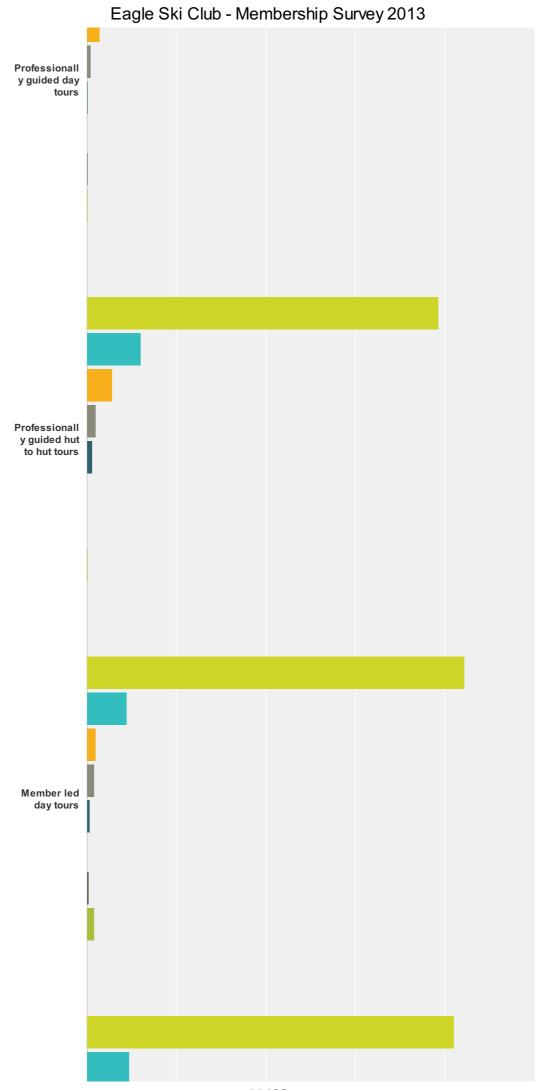
Answered: 418 Skipped: 21

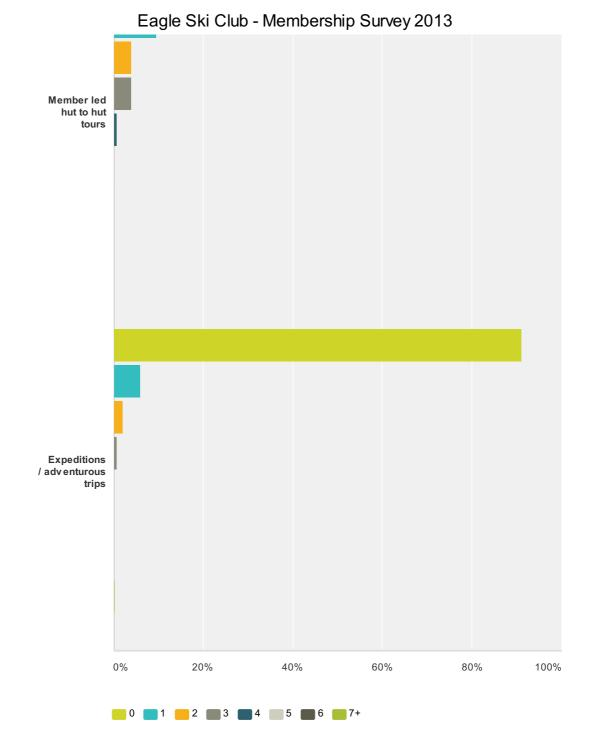


Answer Choices	Responses	
0	1.67%	7
1	11.96%	50
2	26.56%	111
3	23.21%	97
4	14.35%	60
5	7.42%	31
6+	14.83%	62
Total		418

Q9 Over the last 3 ski seasons, thinking just of trips on the official Eagle Ski Club Programme, how many trips in TOTAL of the following types have you been on? Please count each trip under one type only. Answer for every row - click '0' if you haven't done that kind of trip.



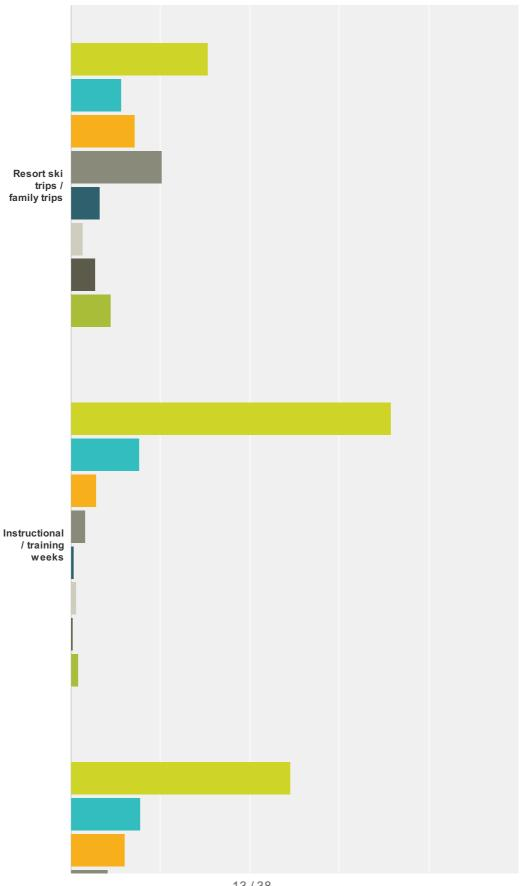




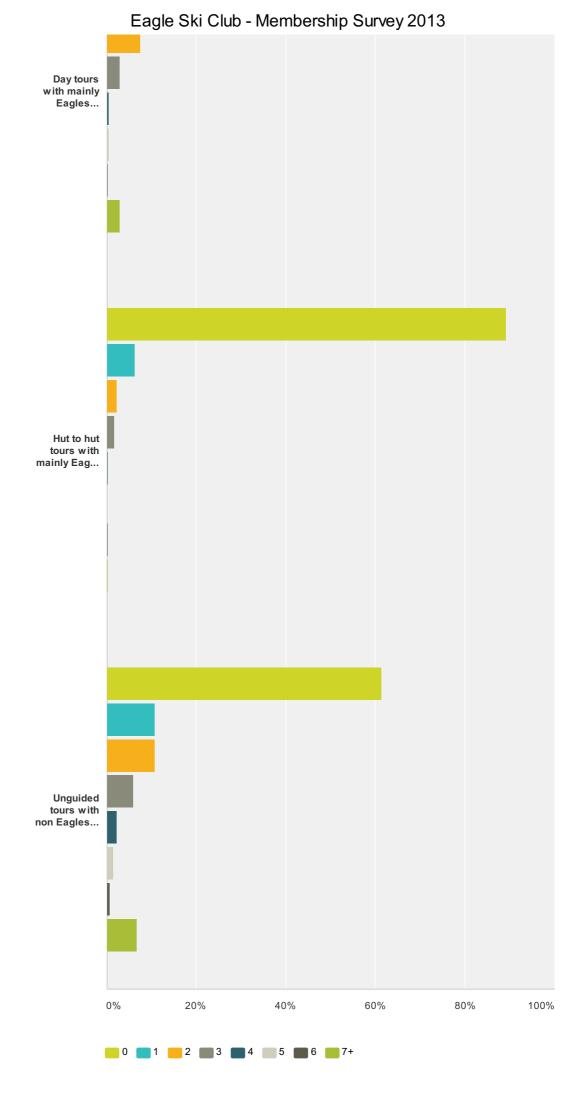
	0	1	2	3	4	5	6	7+	Total
Instructional / training weeks	76.79%	12.92%	6.70%	2.87%	0.24%	0.24%	0.24%	0%	
	321	54	28	12	1	1	1	0	418
Lift accessed off piste	85.41%	8.13%	3.83%	0.96%	0%	0.48%	0.48%	0.72%	
	357	34	16	4	0	2	2	3	418
Professionally guided day tours	83.49%	11.96%	2.87%	0.96%	0.24%	0%	0.24%	0.24%	
	349	50	12	4	1	0	1	1	418
Professionally guided hut to hut tours	78.47%	12.20%	5.74%	2.15%	1.20%	0%	0%	0.24%	
	328	51	24	9	5	0	0	1	418
Member led day tours	84.21%	8.85%	2.15%	1.67%	0.72%	0.24%	0.48%	1.67%	
	352	37	9	7	3	1	2	7	418
Member led hut to hut tours	81.82%	9.57%	3.83%	3.83%	0.72%	0.24%	0%	0%	
	342	40	16	16	3	1	0	0	418
Expeditions / adventurous trips	90.91%	5.98%	2.15%	0.72%	0%	0%	0%	0.24%	
,	380	25	9	3	0	0	0	1	418

Q10 Over the last 3 ski seasons, how many trips in TOTAL have you been on which were NOT on the official Eagle Ski Club Programme? Please count each trip under one type only. Answer for each row - click '0' if you haven't done that type of trip.

Answered: 418 Skipped: 21



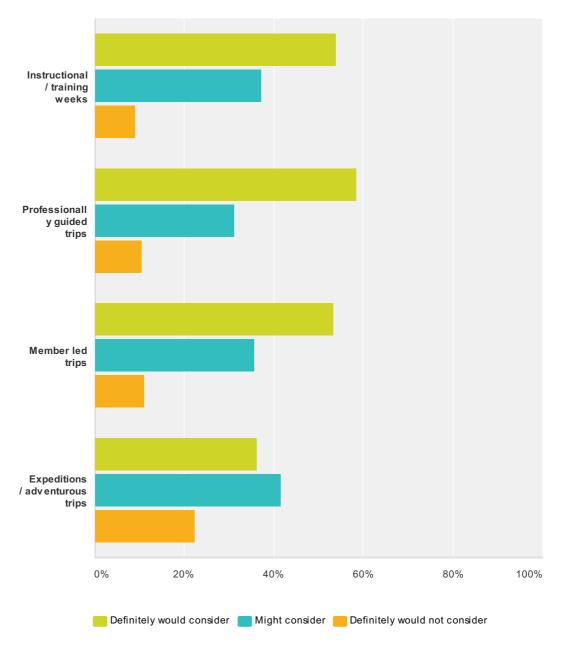
Eagle Ski Club - Membership Survey 2013 Lift accessed off piste Professionall y guided day Professionall y guided hut to hut tours 14/38



	0	1	2	3	4	5	6	7+	Total
Resort ski trips / family trips	30.62%	11.24%	14.35%	20.33%	6.46%	2.63%	5.50%	8.85%	
	128	47	60	85	27	11	23	37	418
Instructional / training weeks	71.53%	15.31%	5.74%	3.35%	0.72%	1.20%	0.48%	1.67%	
	299	64	24	14	3	5	2	7	418
Lift accessed off piste	49.04%	15.55%	12.20%	8.37%	3.59%	0.96%	1.44%	8.85%	
	205	65	51	35	15	4	6	37	418
Professionally guided day tours	71.77%	12.92%	6.22%	3.59%	2.15%	0.96%	0.24%	2.15%	
	300	54	26	15	9	4	1	9	418
Professionally guided hut to hut tours	77.51%	10.53%	5.02%	4.78%	0.72%	0%	0.24%	1.20%	
	324	44	21	20	3	0	1	5	418
Day tours with mainly Eagles friends	76.32%	9.33%	7.42%	2.87%	0.48%	0.48%	0.24%	2.87%	
	319	39	31	12	2	2	1	12	418
Hut to hut tours with mainly Eagles friends	89.00%	6.22%	2.39%	1.67%	0.24%	0%	0.24%	0.24%	
, ,	372	26	10	7	1	0	1	1	418
Unguided tours with non Eagles friends	61.24%	10.77%	10.77%	5.98%	2.39%	1.44%	0.72%	6.70%	
- "	256	45	45	25	10	6	3	28	418

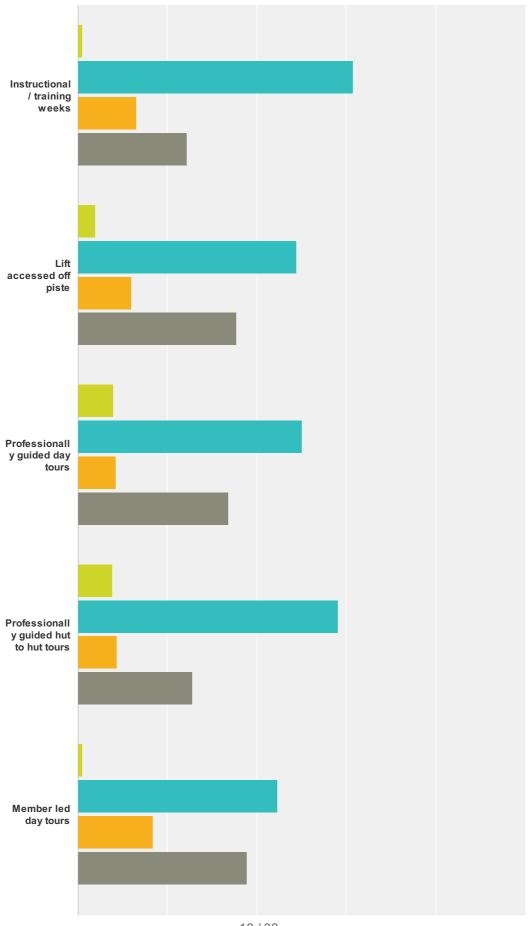
Q11 Thinking about different styles of ski trips, please indicate whether you have or would consider joining the following types of trips on the Club Programme:

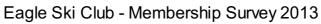
Answered: 402 Skipped: 37

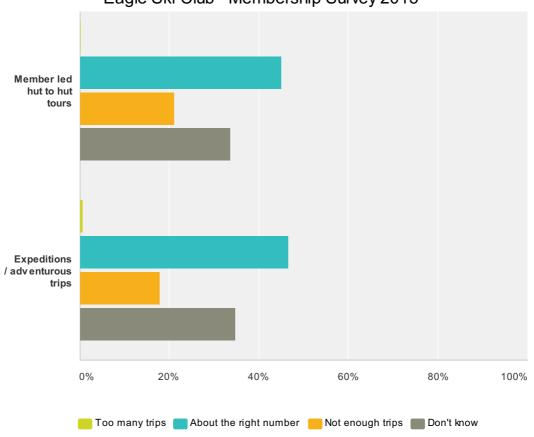


	Definitely would consider	Might consider	Definitely would not consider	Total
Instructional / training weeks	53.73% 216	37.06% 149	9.20% 37	402
Professionally guided trips	58.46% 235	31.09% 125	10.45% 42	402
Member led trips	53.23% 214	35.57% 143	11.19% 45	402
Expeditions / adventurous trips	36.07% 145	41.54% 167	22.39% 90	402

Q12 Thinking about the Eagle Ski Club Touring Programme, please give your opinion on the balance of the programme for the following types of trips:

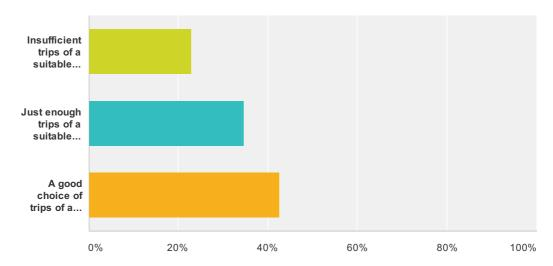






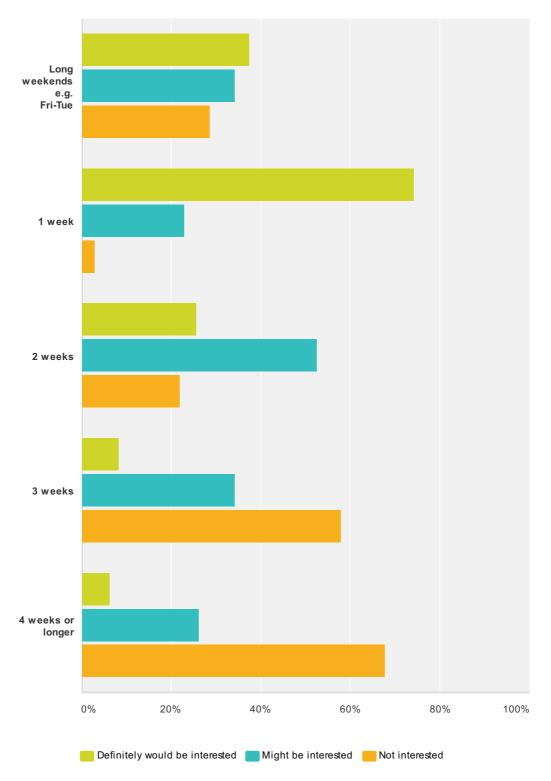
	Too many trips	About the right number	Not enough trips	Don't know	Total
Instructional / training weeks	1.00%	61.44%	13.18%	24.38%	
	4	247	53	98	402
Lift accessed off piste	3.98%	48.76%	11.94%	35.32%	
	16	196	48	142	402
Professionally guided day tours	7.96%	50%	8.46%	33.58%	
	32	201	34	135	402
Professionally guided hut to hut tours	7.71%	57.96%	8.71%	25.62%	
	31	233	35	103	402
Member led day tours	1.00%	44.53%	16.67%	37.81%	
	4	179	67	152	402
Member led hut to hut tours	0.25%	45.02%	21.14%	33.58%	
	1	181	85	135	402
Expeditions / adventurous trips	0.75%	46.52%	17.91%	34.83%	
	3	187	72	140	402

Q13 Thinking ONLY about the standard of trip YOU like to participate in (not the touring area), does the Club Touring Programme offer:



Answer Choices	Responses
Insufficient trips of a suitable grade	22.89 % 92
Just enough trips of a suitable grade	34.58 % 139
A good choice of trips of a suitable grade	42.54% 171
Total	402

Q14 How interested are you in taking part in the following lengths of trips which might feature on the Club Touring Programme?

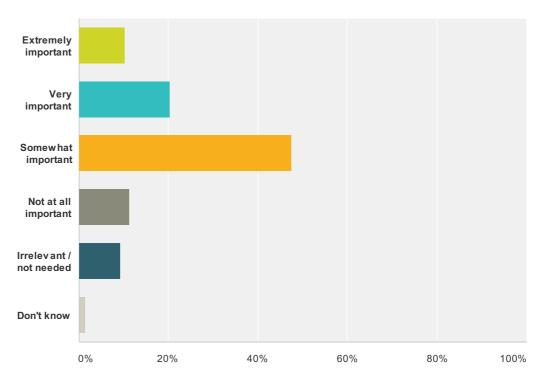


	Definitely would be interested	Might be interested Not interested		Total
Long weekends e.g. Fri-Tue	37.31%	34.08%	28.61%	
	150	137	115	402
1 week	74.13%	22.89%	2.99%	
	298	92	12	402
2 weeks	25.62%	52.49%	21.89%	
	103	211	88	402

3 weeks	8.21% 33	34.08% 137	57.71% 232	402
4 weeks or longer	6.22% 25	26.12% 105	67.66% 272	402

Q15 The Touring Committee is keen to hear what members are looking for in choosing where and with whom to ski or any other feedback about the Touring Programme. Please type any comments in the box below.

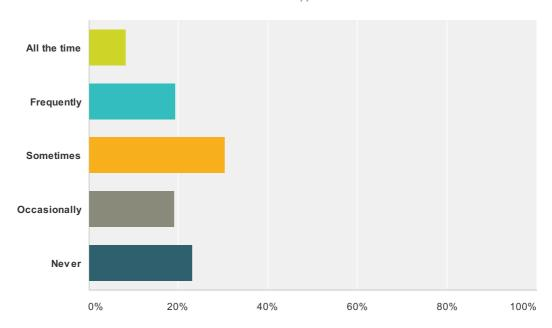
Q16 How important do you think it is that the club uses its resources to promote and address climate care issues and low carbon travel?



Answer Choices	Responses
Extremely important	10.28% 41
Very important	20.30% 81
Somewhat important	47.37% 189
Not at all important	11.28% 45
Irrelevant / not needed	9.27% 37
Don't know	1.50% 6
Total	399

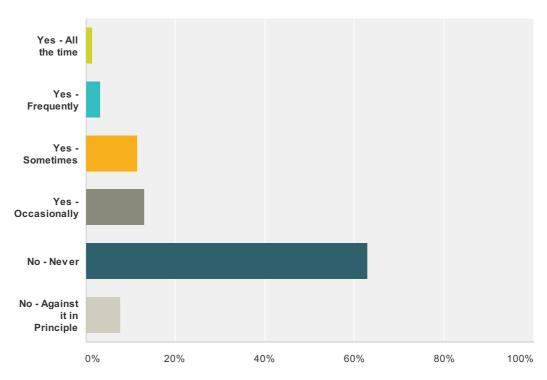
Q17 How often do you consider climate care issues / carbon emissions when making your travel arrangements for ski trips?

Answered: 399 Skipped: 40



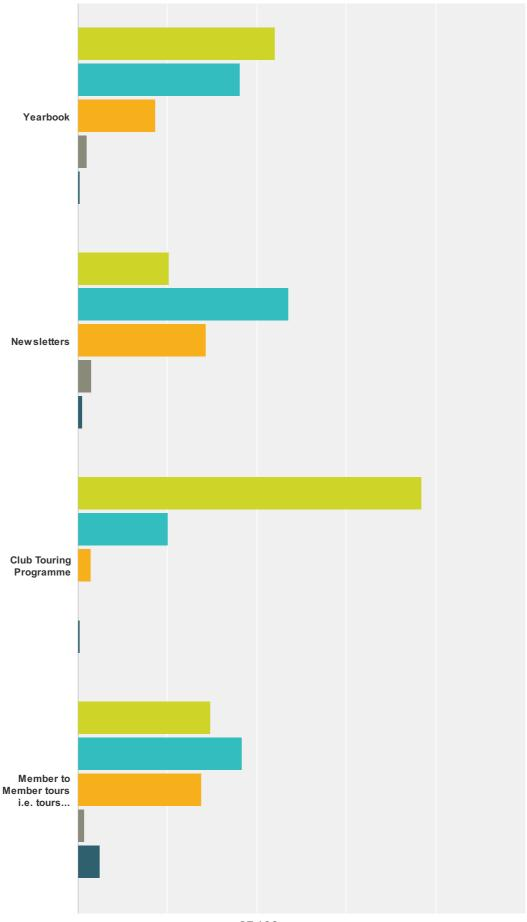
Answer Choices	Responses	
All the time	8.27%	33
Frequently	19.30%	77
Sometimes	30.33%	121
Occasionally	19.05%	76
Never	23.06%	92
Total		399

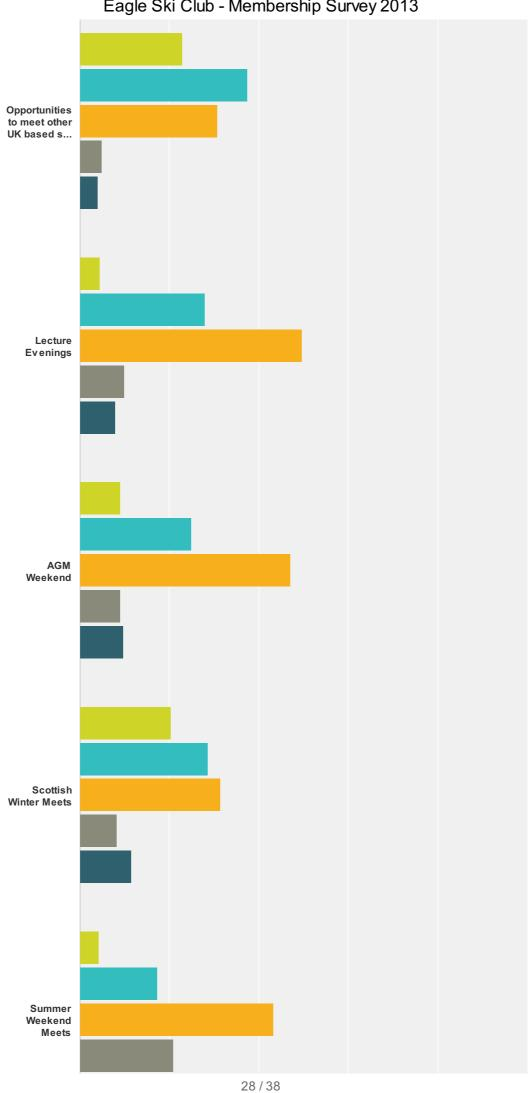
Q18 Do you use carbon offsets to mitigate the carbon emissions associated with travelling to ski trips.

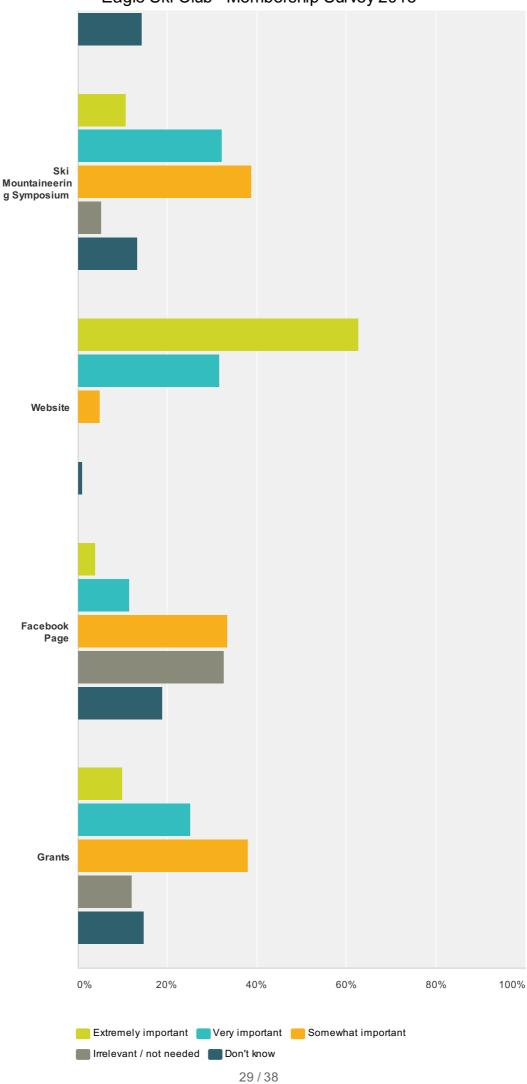


Answer Choices	Responses	
Yes - All the time	1.50%	6
Yes - Frequently	3.26%	13
Yes - Sometimes	11.53%	46
Yes - Occasionally	13.03%	52
No - Never	62.91%	251
No - Against it in Principle	7.77%	31
Total		399

Q19 The club provides many different services. Thinking about these please indicate how important you think it is for the club to provide each of these:

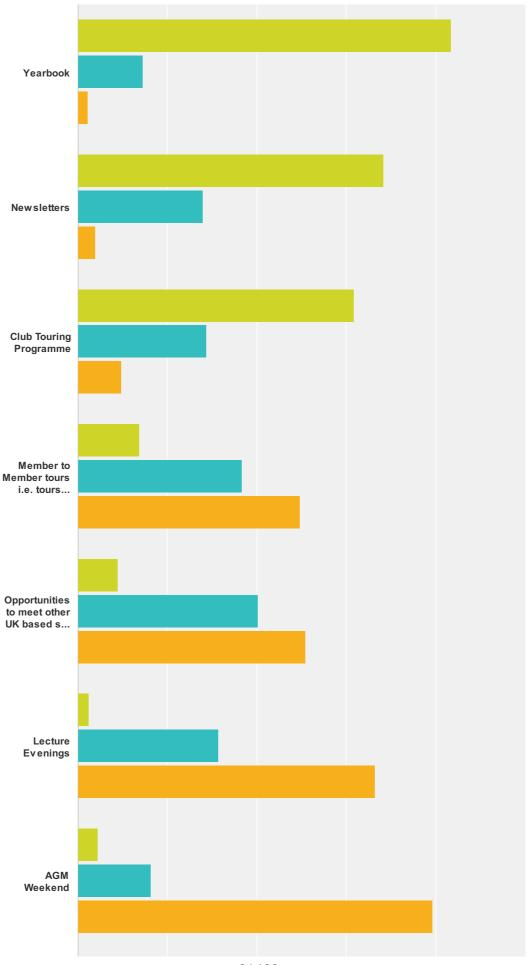


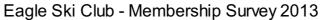


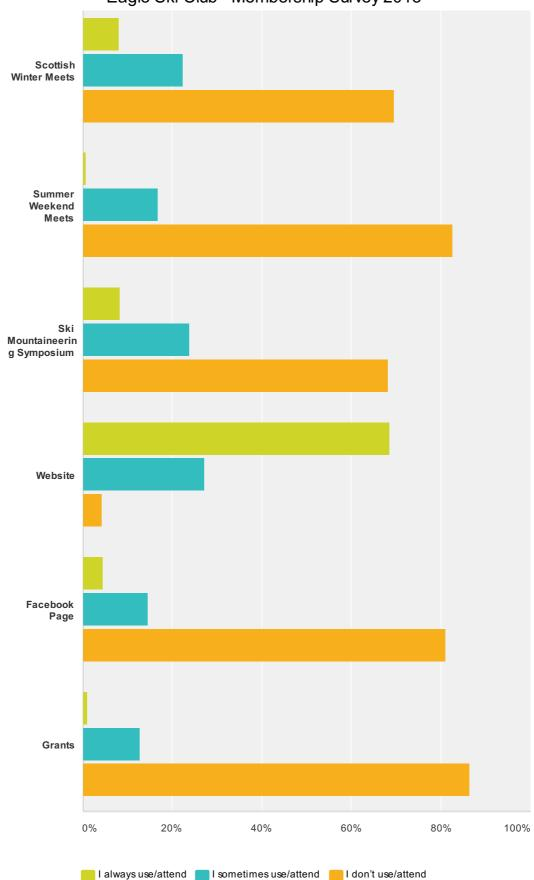


	Extremely important	Very important	Somewhat important	Irrelevant / not needed	Don't know	Total
Yearbook	44.02%	36.13%	17.30%	2.04%	0.51%	
	173	142	68	8	2	393
Newsletters	20.36%	47.07%	28.50%	3.05%	1.02%	
	80	185	112	12	4	393
Club Touring Programme	76.59%	20.10%	2.80%	0%	0.51%	
	301	79	11	0	2	393
Member to Member tours i.e. tours not on the official	29.52%	36.64%	27.48%	1.53%	4.83%	
programme	116	144	108	6	19	393
Opportunities to meet other UK based ski tourers for	22.90%	37.40%	30.79%	4.83%	4.07%	
information sharing and touring.	90	147	121	19	16	393
Lecture Evenings	4.58%	27.99%	49.62%	9.92%	7.89%	
	18	110	195	39	31	393
AGM Weekend	9.16%	24.94%	47.07%	9.16%	9.67%	
	36	98	185	36	38	393
Scottish Winter Meets	20.36%	28.50%	31.30%	8.40%	11.45%	
	80	112	123	33	45	393
Summer Weekend Meets	4.33%	17.30%	43.26%	20.87%	14.25%	
	17	68	170	82	56	393
Ski Mountaineering Symposium	10.69%	32.06%	38.68%	5.34%	13.23%	
	42	126	152	21	52	393
Website	62.60%	31.55%	4.83%	0%	1.02%	
	246	124	19	0	4	393
Facebook Page	3.82%	11.45%	33.33%	32.57%	18.83%	
	15	45	131	128	74	393
Grants	9.92%	25.19%	37.91%	12.21%	14.76%	
	39	99	149	48	58	393

Q20 How frequently do you use each of these services?



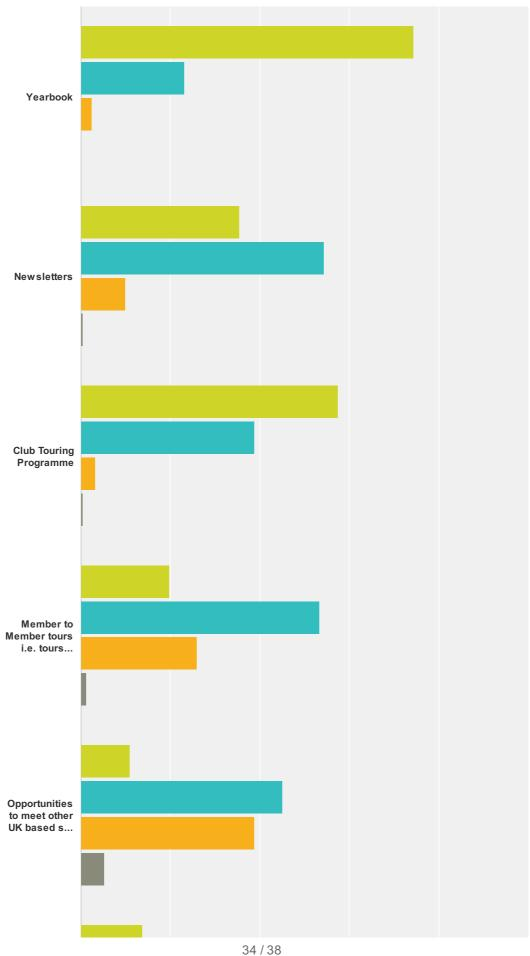




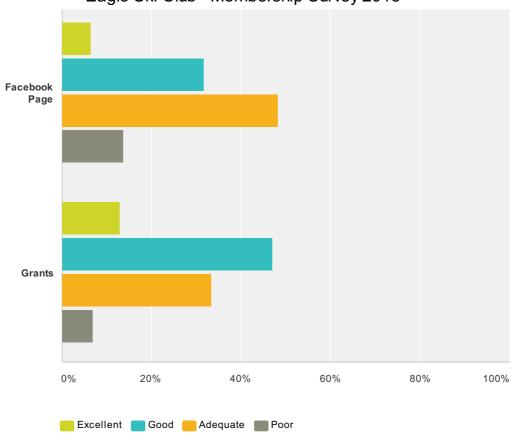
	I always use/attend	I sometimes use/attend	I don't use/attend	Total
Yearbook	83.21% 327	14.50% 57	2.29% 9	393
Newsletters	68.19% 268	27.99% 110	3.82% 15	393
Club Touring Programme	61.58%	28.75%	9.67%	

Lagio Citi Ciab Moniboronip Carto Loro						
	242	113	38	393		
Member to Member tours i.e. tours not on the official programme	13.74%	36.64%	49.62%			
	54	144	195	393		
Opportunities to meet other UK based ski tourers for information sharing	8.91%	40.20%	50.89%			
and touring.	35	158	200	393		
Lecture Evenings	2.54%	31.30%	66.16%			
	10	123	260	393		
AGM Weekend	4.58%	16.28%	79.13%			
	18	64	311	393		
Scottish Winter Meets	8.14%	22.39%	69.47%			
	32	88	273	393		
Summer Weekend Meets	0.76%	16.79%	82.44%			
	3	66	324	393		
Ski Mountaineering Symposium	8.40%	23.66%	67.94%			
	33	93	267	393		
Website	68.45%	27.23%	4.33%			
	269	107	17	393		
Facebook Page	4.58%	14.50%	80.92%			
	18	57	318	393		
Grants	1.02%	12.72%	86.26%			
	4	50	339	393		

Q21 For the services you use, how do you rate them? Please complete for the services you use.



Eagle Ski Club - Membership Survey 2013 Lecture Evenings AGM Weekend Scottish Winter Meets Summer Weekend Meets Ski Mountaineerin g Symposium Website 35/38



	Excellent	Good	Adequate	Poor	Total
Yearbook	74.23% 288	23.20% 90	2.58% 10	0% 0	388
Newsletters	35.37% 133	54.26% 204	9.84% 37	0.53% 2	376
Club Touring Programme	57.38% 206	38.72% 139	3.34% 12	0.56% 2	359
Member to Member tours i.e. tours not on the official programme	19.64%	53.13% 119	25.89% 58	1.34% 3	224
Opportunities to meet other UK based ski tourers for information sharing and touring.	11.00% 23	44.98% 94	38.76% 81	5.26%	209
Lecture Evenings	13.66% 25	43.17% 79	36.07% 66	7.10% 13	183
AGM Weekend	18.71% 29	44.52% 69	34.84% 54	1.94% 3	155
Scottish Winter Meets	29.31% 51	39.66% 69	28.16% 49	2.87% 5	174
Summer Weekend Meets	14.58% 21	38.19% 55	44.44% 64	2.78% 4	144
Ski Mountaineering Symposium	29.41% 50	42.35% 72	25.88% 44	2.35% 4	170
Website	37.10% 128	51.88% 179	9.57% 33	1.45% 5	345
Facebook Page	6.47% 9	31.65%	48.20% 67	13.67% 19	139
Grants	12.88%	46.97% 62	33.33% 44	6.82% 9	132

Q22 Are there any other services that the club could / should provide?

Q23 Do you have any other suggestions for improving any aspect of the club?